
<u>omron</u> **PCB** Relay

- Slim and miniature: 17.5×6.5×12.5 mm $(L \times W \times H)$.
- Reduced bottom area (45% smaller than the G6B's bottom area) ideal for high-density mounting.
- Switches 5 A at 250 VAC/30 VDC.
- Allows 300,000 operations with a 2-A load at 250 VAC or 30 VDC.
- Actual load switching capability equals the G6B's capability.
- Washable construction.

Ordering Information



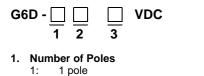
G6D

Classification	Contact form	Enclosure ratings	Model	
Standard	SPST-NO	Fully sealed	G6D-1A	
Note: When ordering, add the rated coil voltage to the model number				

oil voltage to the model number ering, Example: G6D-1A 12 VDC L

Rated coil voltage

Model Number Legend



3. Rated Coil Voltage 5, 12, 24 VDC

2. Contact Form

SPST-NO A:

Accessories (Order Separately)

P6D-04P **Connecting Socket**

Specifications

Coil Ratings

Rated voltage	5 VDC	12 VDC	24 VDC
Rated current	40 mA	16.7 mA	8.3 mA
Coil resistance	125 Ω	720 Ω	2,880 Ω
Must operate voltage	70% max. of rated voltage		
Must release voltage	10% min. of rated voltage		
Max. voltage	130% of rated voltage		
Power consumption	Approx. 200 mW		

Note: The must operate voltage is 75% or less of the rated voltage if the relay is mounted upside down.

Rated load	5 A at 250 VAC, 5 A at 30 VDC, resistive load (cos	
Rated carry current	5 A	
Max. switching voltage	250 VAC, 30 VDC	
Max. switching current	5 A	
Max. switching power	1,250 VA, 150 W	
Min. permissible load	10 mA at 5 VDC	

Note: P level: $\lambda_{60} = 0.1 \times 10^{-6}$ /operation

Characteristics

Contact resistance	100 mΩ max.		
Operate time	10 ms max.		
Release time	5 ms max.		
Insulation resistance	1,000 MΩ min. (at 500 VDC)		
Dielectric strength	3,000 VAC, 50/60 Hz for 1 min between coil and contacts 750 VAC, 50/60 Hz for 1 min between contacts of same polarity		
Impulse withstand voltage	6,000 V (1.2 x 50 μs) between coil and contacts		
Vibration resistance	Destruction: 10 to 55 Hz, 1.5-mm double amplitude Malfunction: 10 to 55 Hz, 1.5-mm double amplitude		
Shock resistance	Destruction: 1,000 m/s ² Malfunction: 100 m/s ²		
Life expectancy	Mechanical: 20,000,000 operations min. (at 18,000 operations/hr) Electrical: 100,000 operations min. (5 A at 250 VAC/30 VDC, resistive load) 300,000 operations min. (2 A at 250 VAC/30 VDC, resistive load)		
Ambient temperature	Operating: -25°C to 70°C (with no icing) Storage: -25_C to 70_C (with no icing)		
Ambient humidity	Operating: 35% to 85% Storage: 35% to 85%		
Weight	Approx. 3 g		

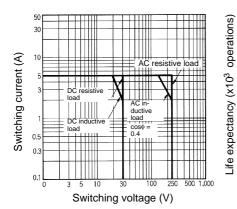
Approved Standards

UL508 (File No. E41515)/CSA C22.2 No.14 (File No. LR31928)

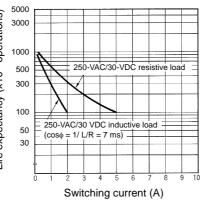
Model	Coil ratings	Contact ratings
G6D-1A	5 to 24 VDC	5 A, 250 VAC 5 A, 30 VDC

Engineering Data

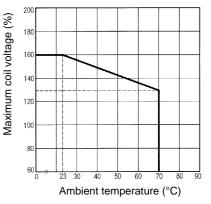
Maximum Switching Power



Life Expectancy

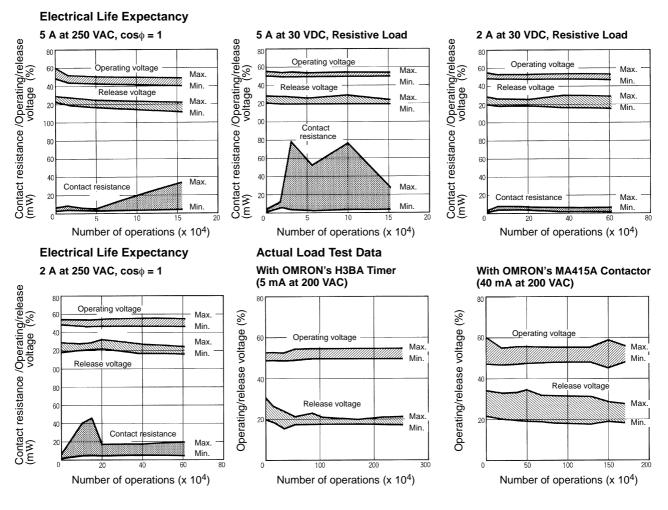


Ambient Temperature vs. Maximum Coil Voltage



Note: The maximum coil voltage refers to the maximum value in a varying range of operating power voltage, not a continuous voltage.

Reference Data



Dimensions

Note: 1. All units are in millimeters unless otherwise indicated.

0.5

2. Orientation marks are indicated as follows:

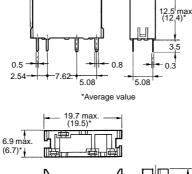
G6D-1A

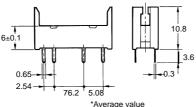


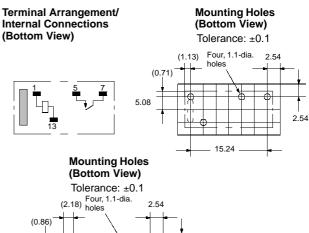
6.5 m (6.4)* 0.8 0 3 62 5.08 5.08

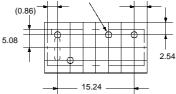
P6D-04P Socket









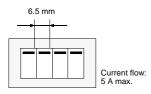


3

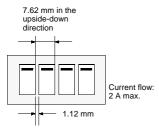
Precautions

G6D

More than two relays can be closely mounted right side up as shown in the following illustration.

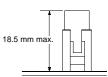


More than two relays can be closely mounted upside down as shown in the following illustration.



Note: The space between each relay required for heat radiation may vary with operating conditions. Contact your OMRON representative for details.

Socket Mounting Height



When mounting the relay, insert it into the socket as vertically as possible so that the relay terminals contact securely with the contact pins on the socket.

The P6D is flux-resistive. Do not wash the P6D with water.

Dismount the relay from the socket before soldering the socket to a $\ensuremath{\mathsf{PCB}}$.

ALL DIMENSIONS SHOWN ARE IN MILLIMETERS. To convert millimeters into inches, multiply by 0.03937. To convert grams into ounces, multiply by 0.03527.

Cat. No. K084-E1-1C