OMRON PCB Relay

RC X

Heavy-duty Miniature Relay

- Incorporates environment-friendly, cadmium-free contacts.
- Variety of contact forms: SPDT or SPST-NO (continuous current rating: 8 A)
- Mechanical and electrical characteristics comply with VDE0435.
- Satisfies VDE0700 requirements with a dielectric strength of 4 kV at a distance of 8 mm.
- Satisfies C/250 insulation requirements of VDE0110.
- Tracking resistance: CTI>250
- Conforms to class II, part 1 of VDE0106.

Ordering Information



Classification	Enclosure ratings	Contact material	Contact form	
			SPST-NO	SPDT
Standard	Fully sealed	AgNi + gold plating (0.35 μ)	G6RN-1A	G6RN-1
		AgNi	G6RN-1A-ANI	G6RN-1-ANI
		AgCdO + gold plating (0.35 μ)	G6RN-1A-ACD	G6RN-1-ACD
		AgCdO	G6RN-1A-CDM	G6RN-1-CDM
		AgNi + gold plating (4 μ)	G6RN-1A-AP4	G6RN-1-AP4

Note: When ordering, add the rated coil voltage to the model number. Example: G6RN-1A 24 VDC

Rated coil voltage

Model Number Legend

- 1. Number of Poles 1: 1 pole
- 2. Contact Form
 - None: SPDT
 - A: SPST-NO

3. Contact Material

 $\begin{array}{lll} \text{None:} & AgNi + \text{gold plating } (0.35 \ \mu) \\ \text{ANI:} & AgNi \\ \text{ACD:} & AgCdO + \text{gold plating } (0.35 \ \mu) \\ \text{CDM:} & AgCdO \\ \text{AP4:} & AgNi + \text{gold plating } (4 \ \mu) \end{array}$

4. Rated Coil Voltage 5, 12, 24, 48 VDC

Specifications

Coil Ratings

Rated voltage	5 VDC	12 VDC	24 VDC	48 VDC
Rated current	44 mA	18.3 mA	9.2 mA	5.2 mA
Coil resistance	114 Ω	655 Ω	2,620 Ω	9,210 Ω
Must operate voltage	70% max. of rated voltage			
Must release voltage	10% min. of rated voltage			
Max. voltage	110% of rated voltage at max. temperature (85°C)			
Power consumption	Approx. 220 mW Approx. 250 mW			Approx. 250 mW

Note: 1. The rated current and coil resistance are measured at a coil temperature of 23°C with a tolerance of ±10%.
2. Operating characteristics are measured at a coil temperature of 23°C.

Contact Ratings

Load	Resistance load (cos $\phi = 1$)	
Rated load	8 A at 250 VAC: 5 A at 30 VDC	
Rated carry current	8 A	
Max. switching voltage	250 VAC; 30 VDC, (400 VAC) (see note)	
Max. switching current	AC 8 A; DC 5 A	
Max. switching power	2,000 VA; 150 W	
Min. permissible load	5 VDC 10 mA (for gold plating 0.35 μ min.)	

Note: Electrical life expectancy is reduced.

Characteristics

Operate time	Approx. 6 ms		
Release time	Approx. 3 ms		
Max. operating frequency	Mechanical: 36,000 operations/hr Electrical: 360 operations/hr (under rated load)		
Insulation resistance	1,000 MΩ min. (at 500 VDC)		
Dielectric strength	4,000 VAC between coil and contacts 1,000 VAC between contacts		
Creepage/clearance	8 mm min. between coil and contacts		
Vibration resistance	Malfunction: NO: 10 to 55 Hz, 1.5-mm double amplitude NC: 10 to 55 Hz, 0.8-mm double amplitude		
Shock resistance	Destruction: 1,000 m/s ²		
Life expectancy	Mechanical: 10,000,000 operations min. Electrical: Approx. 100,000 operations		
Ambient temperature	Operating: -40°C to 85°C (with no icing) Storage: -40°C to 85°C (with no icing)		
Ambient humidity	Operating: 35% to 85%		
Weight	Approx. 9 g		
Protection class	II according to VDE0106 Part 1		
Insulation class	C/250, B/380 according to VDE0110		

Approved Standards

IEC255 (Includes Reinforced Insulation and Spacing Requirements According to IEC65, 335-1, 950, EN60335-1, 60950)

Standard	Contact form	Coil ratings	Contact ratings	Condit	ions
IEC255-1-00 IEC255-0-20	SPDT SPST-NO	5, 6, 12, 18, 24, 36, 48 VDC	8 A at 250 VAC (cosφ = 1) (see note)	Pollution degree: Overvoltage category: Operating range: Pick-up class: Ambient temperature:	3 II class 1 class C -40°C to 85°C

Note: VAC according to IEC417.

VDE

Standard	Contact form	Coil ratings	Contact ratings	Conditions
VDE0435 Part201 VDE0435 Part120	SPDT SPST-NO	5, 6, 12, 18, 24, 36, 48 VDC	8 A at 250 VAC (cosφ = 1)	Insulation group according to VDE0110 C/250, B/380 Operating range: class 1 Pick-up class: class C Ambient temperature: -40°C to 85°C

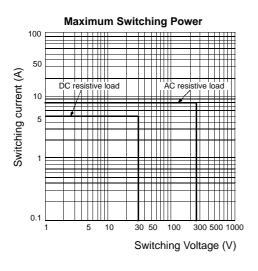
UL508 (File No. E41515)

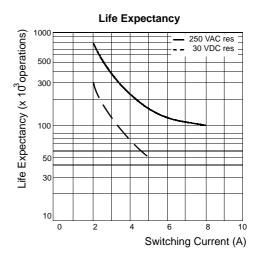
Coil rating	Contact rating
5 to 48 VDC	10 A at 250 VAC (resistive)
	5 A at 30 VDC (resistive)
	8 A at 250 VAC (resistive) (ambient temperature: 85°C)

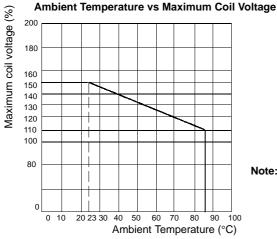
CSA C22.2 (File No. LR31928-543)

Coil rating	Contact rating
5 to 48 VDC	10 A at 250 VAC (resistive)
	5 A at 30 VDC (resistive)
	8 A at 250 VAC (resistive) (ambient temperature: 85°C)

Engineering Data





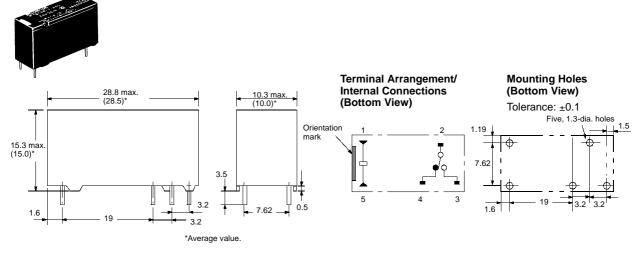


Note: The maximum coil voltage refers to the maximum value in a varying range of operating power voltage, not a continuous voltage.

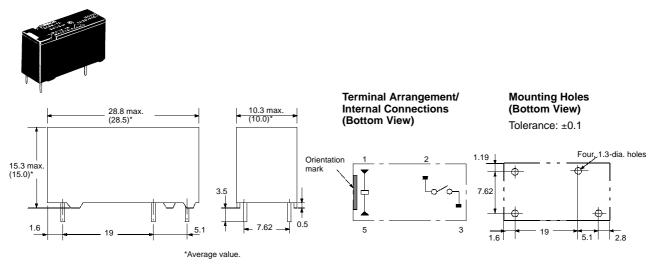
Dimensions

Note: All units are in millimeters unless otherwise indicated.

SPDT Type



SPST-NO Type



ALL DIMENSIONS SHOWN ARE IN MILLIMETERS. To convert millimeters into inches, multiply by 0.03937. To convert grams into ounces, multiply by 0.03527.

Cat. No. K096-E1-2A